

PM6912WLDXAU

90CM DOLCE STIL NOVO INDUCTION COMBI COOKTOP WITH GAS BURNER





Dimensions 900mmW x 45mmH x 510mmD

Finish Black ceramic glass surface with stainless

steel trim

Capacity 4 zones and 1 burner

Centre left (gas burner) 21.6 mj/hr

Front centre* 230x180mm 2100W | boost

3600W

Rear centre *230x180mm 2100W | boost

3600W

Front right* 230x180mm 2100W | boost

3600W

Rear right* 230x180mm 2100W | boost

3600W

*These zones feature Surface Share

Power Levels 9 heat settings per zone + 1 boost setting

per zone

3 auto-regulated temperatures $\$ 42°C, $\$ 70°C, $\$ 94°C

Warranty Five years parts and labour

Colours Available





PM6912WLDRAU Copper Trim

PM6912WLDXAU Stainless Steel Trim

ULTRA RAPID BURNER

The ultra-powerful triple crown brass burner is able to reach an output of 21.6 mj/h. It's ideal for foods that require cooking over a high heat or for an especially fast preparation when using a wok.

TWO SURFACE SHARE ZONES

Smeg's Surface Share technology allows zones to be combined and operated with a single control. They are the largest available and square in shape, ensuring that every part of the zone to the edge is usable, without any cold spots.

BOOST

Provides an additional surge of power for even more intense heat ideal for rapid boiling or stir frying. The temperature will revert to power level 9 when complete.

PRESET TEMPERATURE SETTINGS

Active Surface Control will activate and automatically illuminate the relevant power control, when a pan is placed over the applicable zone.

ACTIVE SURFACE CONTROL

Active Surface Control will trigger and automatically illuminate the relevant power control, no matter where on the surface the pan is placed.



smeg.com.au ID180606



PM6912WLDXAU

90CM DOLCE STIL NOVO INDUCTION COMBI COOKTOP WITH GAS BURNER

MADE IN ITALY Since 1948

COOKTOP FEATURES

Finish Black ceramic glass surface with stainless

steel trim

Installation Topmount

Size 900mmW x 45mmH x 510mmD

Cutout 848mmW x 486mmD
Capacity 4 zones and 1 burner

Centre left (gas burner) 21.6 mj/hr

Front centre* 230x180mm 2100W | boost

3600W

Rear centre *230x180mm 2100W | boost

3600W

Front right* 230x180mm 2100W | boost

3600W

Rear right* 230x180mm 2100W | boost

3600W

*These zones feature Surface Share

Power levels 9 heat settings per zone + 1 boost setting

per zone

3 auto-regulated temperatures $\int 42^{\circ}\text{C}$, $\int 70^{\circ}\text{C}$, $\int \int 94^{\circ}\text{C}$

Timers 3 timers, simultaneous or separate operation

independent egg timer

Controls slider control

Safety auto pan detection

automatic cut-off touch-control lock residual heat indicators automatic spillage stop child safety lock


,

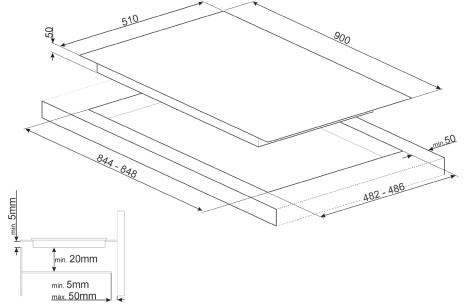
Power 220–240V, 50/60Hz 7400W

33A

Pan size automatic pan size recognition

Warranty Five years parts and labour





smeg.com.au ID180606



PM6912WLDXAU 90CM DOLCE STIL NOVO INDUCTION COMBI COOKTOP WITH GAS BURNER



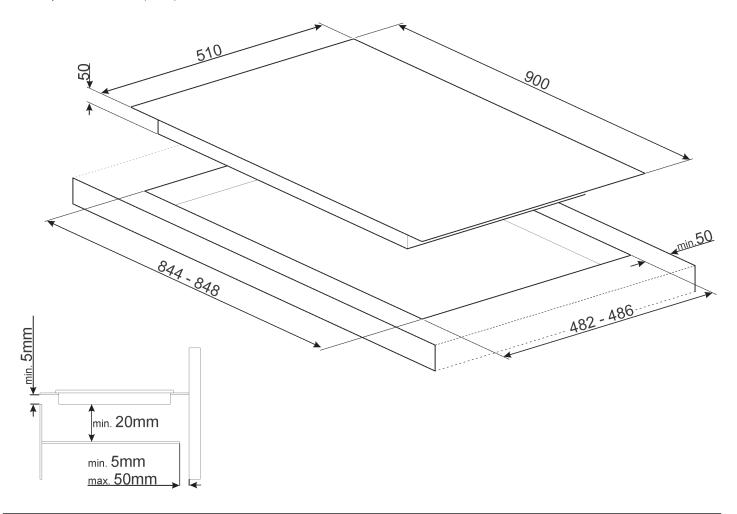


900mmW x 45mmH x 510mmD **Dimensions**

220-240V, 50/60Hz Power

7400W 33A

Warranty Five years parts and labour



ID180606 smeg.com.au